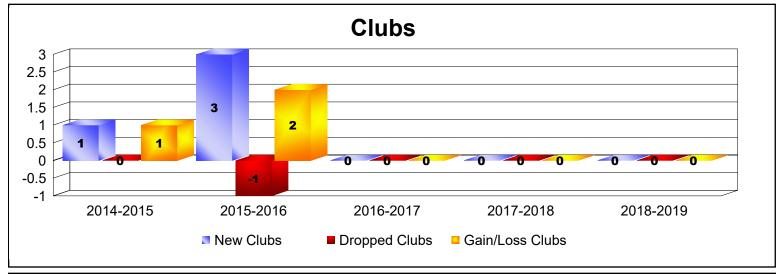
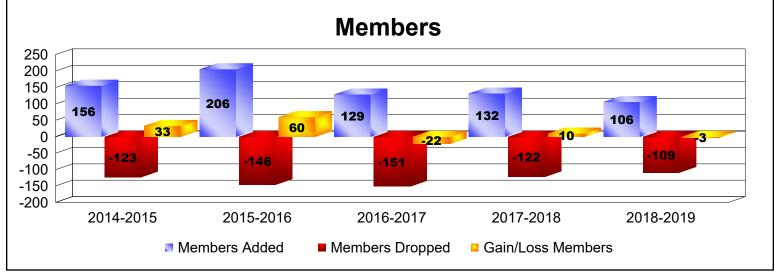
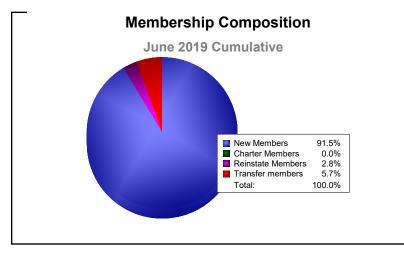
District 102 C

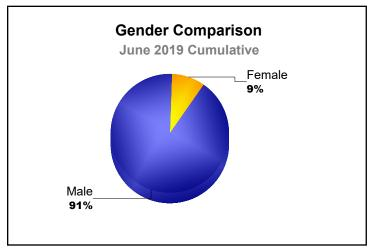
As of June 2019 Cumulative

Year	New Clubs	Dropped Clubs	Gain/ Loss Clubs	New Members	Charter Members	Reinstate Members	Transfer Members	Total Member Added	Total Members Dropped	Gain/ Loss Members
2014-2015	1	0	1	116	29	6	5	156	-123	33
2015-2016	3	-1	2	104	88	5	9	206	-146	60
2016-2017	0	0	0	103	6	10	10	129	-151	-22
2017-2018	0	0	0	115	2	12	3	132	-122	10
2018-2019	0	0	0	97	0	3	6	106	-109	-3
Average	1	0	1	107	25	7	7	146	-130	16









MBR0065 Page 1 of 1 10/23/2019 1:29:17PM